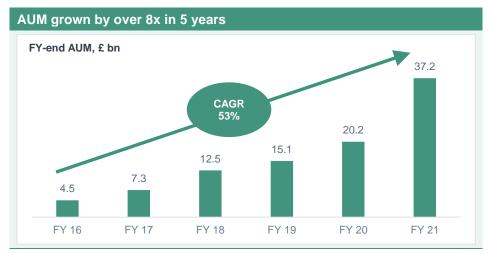
Impax Asset Management



Inflows main contributor to 84% AUM growth in FY21

7 October 2021

Impax continues to scale at a pace unmatched by any UK-listed asset manager. AUM grew to £37.2bn on 30 Sep (end of FY21), 84% up on the FY20 close of £20.2bn. Net inflows accounted for £10.7bn (63%) of the increase, with market movements accounting for £6.4bn (37%).



Source: Company reports and trading updates

Q4 inflows of £1.5bn show continuing **impressive momentum in winning new business**. Over FY21, average quarterly inflows were £2.6bn, 204% up on the £865m average of FY20, which was in turn 251% up on the FY19 average of £345m.

Our fair value increases

With the structural shift towards sustainable investing continuing unabated (in Europe, sustainable funds attracted 47% of all fund inflows in H1 21, according to Morningstar), and Impax growing even faster than the overall sustainable fund market (refer our Sep 21 note for details), we remain optimistic on Impax's future growth prospects.

Couple that with the closing FY21 AUM level of £37.2bn being some distance above our previous forecast of £34.5bn, and our fair value increases from 1,205p per share to 1,300p, still roughly 25% above the current share price.

Summary financials & forecasts									
Year end 30 Sep	FY17A	FY18A	FY19A	FY20A	FY21E	FY22E			
AUM, £bn	7.3	12.5	15.1	20.2	37.2	45.8			
Revenue, £m	32.7	65.7	73.7	87.5	139.4	186.6			
Adjusted Op. Profit, £m	9.3	20.0	18.0	23.2	49.7	68.1			
Adjusted EPS, Diluted, p	6.2	12.4	11.5	14.5	31.5	42.0			
PER	166.7	84.0	90.8	71.9	33.0	24.8			
Dividend*, p	2.9	4.1	5.5	8.6	19.2	25.6			
Yield	0.3%	0.4%	0.5%	0.8%	1.8%	2.5%			
Net assets, £m	35.6	53.5	63.2	71.4	98.3	124.1			
Net cash, £m	20.7	16.8	27.2	38.8	57.4	85.8			

PER and Yield calculations based on share price of: 1,040p

Source: Group report & accounts and ED estimates (Adj. results eliminate non-recurring acquisition costs, ongoing amortisation of intangibles acquired, one-off tax credits and mark-to-market of NI on equity award schemes.)

Company Data

 EPIC
 IPX

 Price (last close)
 1040p

 52 weeks Hi/Lo
 1330p/499p

 Market cap
 £1,379m

 ED Core Value/share
 1300p

 Proforma net cash
 £38.3m

 Avg. daily volume
 166k



Source: ADFVN

Description

Impax is a specialist asset manager, focused on the growth opportunities arising from the transition to a sustainable economy. Founded in 1998, it offers a range of thematic and unconstrained global equity strategies, real asset funds, smart beta and fixed income strategies.

FY21 results expected Dec 21

AUM, end Sep 2021: £37.2bn



Paul Bryant (Analyst) 0207 065 2690 paul.bryant@equitydevelopment.co.uk

andy@equitydevelopment.co.uk

Andy Edmond 0207 065 2691

^{*} excludes special dividend of 2.6p in FY2018



Listed equities dominant

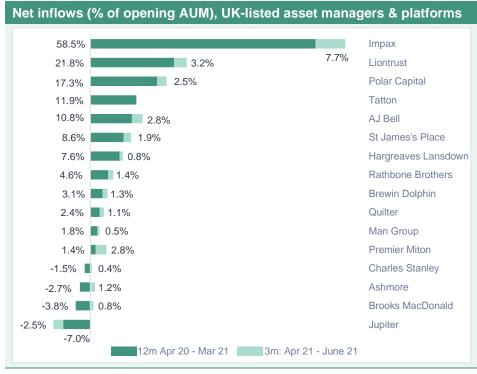
Impax's listed equities was the **standout growth engine** with AUM increasing 89% over FY21 to £35.6bn (96% of total AUM). Fixed income also had a strong year, growing 33% to £1.3bn. Private Markets (investments in renewable energy infrastructure) saw a 14% decline in AUM to £0.32bn with market movements and outflows both showing small declines. We expect an update on Impax's private market opportunities with the results release in Dec 21.

AUM movement over 12m to 30 September 2021								
£'000s	Listed equities	Fixed Income	Private markets	Total firm				
Total AUM 30 Sep 2020	18,865	947	371	20,183				
Net flows	10,387	322	(34)	10,676				
Market movement, FX & performance	6,385	(12)	(20)	6,353				
Total AUM 30 Sep 2021	35,636	1,257	318	37,211				

Source: Impax

Continuing to outpace peers

Impax continues to be the runaway leader among UK-listed asset managers when it comes to attracting assets. (Note: Impax is the first to report on the Jul-Sep quarter, hence not included in chart).



Source: Company, ED. NB Quarterly inflows for Apr 21 - Jun 21 quarter n/a for Tatton. Hargreaves Lansdowne: Dark bar = 13m period Apr 20-Apr 21, Light bar = 2m period May 21-Jun 21

Conclusion

We believe Impax's 20+ years of sustainable investing experience, the accumulated knowledge and IP that goes with it, a track-record of outperformance compared to benchmarks, and a product-suite that caters to a wide range of client priorities positions it well to continue outperforming.



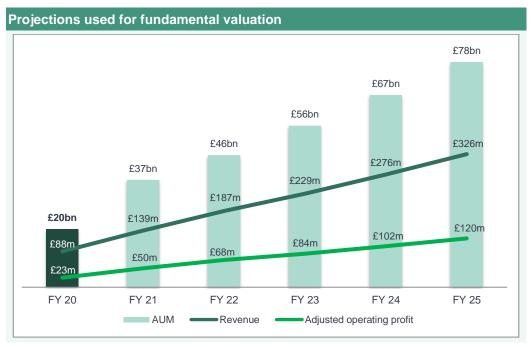
Valuation assumptions

We have increased our core value of Impax to 1300p per share, approximately 25% above the current market price.

This is based on a discounted cash flow methodology with the following main assumptions:

- AUM grows to around £78bn by FY25 based on net inflows of between £1.5bn and £2.0bn per quarter (below FY21 average of £2.6bn), and market movements of +5% per year.
 However, we stress that inflows do tend to dip with market declines so we expect to see some volatility in both inflows and market movements going forward.
- Adjusted operating margins continue to improve as the business scales, from 35.7% in FY21 to around 37% in FY25.
- The business is sold at the end of this five-year period at a PE multiple of 20.

These growth projections imply that Impax achieves revenues of £326m by FY25 and adjusted operating profit of £120m as illustrated in the chart below:



Source: Impax, ED Analysis

We will refine our forecasts and valuation after Impax reports its full financial year results in early December.



Contacts

Andy Edmond
Direct: 020 7065 2691
Tel: 020 7065 2690
andy@equitydevelopment.co.uk

Hannah Crowe
Direct: 0207 065 2692
Tel: 0207 065 2690
hannah@equitydevelopment.co.uk

Equity Development Limited is regulated by the Financial Conduct Authority

Disclaimer

Equity Development Limited ('ED') is retained to act as financial adviser for its corporate clients, some or all of whom may now or in the future have an interest in the contents of this document. ED produces and distributes research for these corporate clients to persons who are not clients of ED. In the preparation of this report ED has taken professional efforts to ensure that the facts stated herein are clear, fair and not misleading, but makes no guarantee as to the accuracy or completeness of the information or opinions contained herein.

This document has not been approved for the purposes of Section 21(2) of the Financial Services & Markets Act 2000 of the United Kingdom ('FSMA'). Any reader of this research should not act or rely on this document or any of its contents. This report is being provided by ED to provide background information about the subject of the research to relevant persons, as defined by the Financial Services and Markets Act 2000 (Financial Promotions) Order 2005. This document does not constitute, nor form part of, and should not be construed as, any offer for sale or purchase of (or solicitation of, or invitation to make any offer to buy or sell) any Securities (which may rise and fall in value). Nor shall it, or any part of it, form the basis of, or be relied on in connection with, any contract or commitment whatsoever.

Research produced and distributed by ED on its client companies is normally commissioned and paid for by those companies themselves ('issuer financed research') and as such is not deemed to be independent as defined by the FCA, but is 'objective' in that the authors are stating their own opinions. This document is prepared for clients under UK law. In the UK, companies quoted on AIM are subject to lighter due diligence than shares quoted on the main market and are therefore more likely to carry a higher degree of risk than main market companies.

ED may in the future provide, or may have in the past provided, investment banking services to the subject of this report. ED, its Directors or persons connected may at some time in the future have, or have had in the past, a material investment in the Company. ED, its affiliates, officers, directors and employees, will not be liable for any loss or damage arising from any use of this document, to the maximum extent that the law permits.

More information is available on our website www.equitydevelopment.co.uk

Equity Development, 15 Eldon Street, London, EC2M 7LD

Contact: info@equitydevelopment.co.uk | 020 7065 2690